PRINCESS V 78 M/Y ARAMIS





BOW VIEW



STERN VIEW



THE SUNDECK STERN AREA




THE EXCLUSIVE AND COMFORTABLE DINING AREA



THE EXPANSIVE SALOON WITH THE FORWARD DINING AREA




THE CONTROL PANEL



THE EXCLUSIVE FULL-BEAM MASTER CABIN




THE VIP CABIN



A TWIN CABIN



THE LARGE GALLEY



TECHNICAL SPECIFICATIONS

LAYOUT





PRINCIPAL DIMENSIONS

LENGTH OVERALL	23,83 M
FULL LENGTH	23,27 M
BEAM	5,66 M
DRAFT	1,65 M
DISPLACEMENT APPROX.	47,5 T
FUEL CAPACITY	5518 L
WATER CAPACITY (INCL. CALORIFIER)	1114 L

ENGINES AND GENERATORS

MAIN ENGINES	2 CATERPILLAR C32 A (2X1825 MPH)
GENERATORS	1 ONAN 22,5 KW, 1 KOHLER 17 KW

OTHER SPECIFICATIONS

MAXIMUM SPEED	39 KNOTS
CRUISING SPEED	26 KNOTS
HOURLY CONSUMPTION	400 LT/HOUR
RANGE	350 MILES
ACCOMODATIONS	4 CABINS - 8 BEDS
BED CONFIGURATION	1 MASTER, 1VIP, 4 SINGLE
BATHROOMS	3 + 1 CREW
CREW CABINS	1 CABIN